KY Safe Schools Week TCUCLES Week



I pledge to "Level Up" by:

- Starting with safety
- Being a cyber guardian
- **☑** Being prepared



■ VISIT US ONLINE:

www.kycss.org/safe-schools-week
Handouts, Videos, News, Resources and More...
Covering a Wide Range of School Safety Topics



KENTUCKY CENTER for SCHOOL SAFETY

Table of Contents

Introduction	3
KY Safe Schools Week Web Pages	_4
"Level Up" Pledge	
Ky Safe Schools Week Poster	
How to Take the Pledge Handout	
Sample Press Release	
Public Service Announcement (PSA)	
Daily Announcements	
Proclamation Sample	
Bookmarks Promoting KY Safe Schools Week	
KY Safe Schools Week Stickers	15
"Level Up" Gems	
"Level Up" Gem Certificate	
Elementary School Lockdown Workbook	18
Elementary School Lockdown Sample Letter	19
Safety Star Stickers	20
Safety Star Large	21
Lockdown Poster	
Lockdown Poster Coloring Page	
Magnifying Glass Activity	24
Instruction Time Door Hanger	25
Calming Strategies Links	
Calm Down Strategies After Safety Practice	
Lockdown Sign for School Door	
KY Safe Schools Week Logos and Posters	29
KY Safe Schools Week Coloring Sheet	
Website Resources: "Start with Safety"	
Website Resources: "Emergency Boss Battles"	
Website Resources: "Team Up"	33
Website Resources: "Cyber Guardians"	34
Website Resources: "Health Power-Ups"	
Website Resources: KCSS Website	
Promoting KY Safe Schools Week in Your School	
Tips on Using the KY Safe Schools Week Handouts	
KCSS Flipchart App	
More KCSS Web Pages	40
Look Inside	41



The following pages are a portion of the activities available online to "celebrate" Kentucky Safe Schools Week

The Kentucky Center for School Safety announces this year's Kentucky Safe Schools Week, is set for October 20-26, 2024.

Level Up: This week aims to "Level Up" school safety. Schools can promote and enhance school safety through targeted activities and discussions. The goal is to raise awareness about various aspects of school safety and empower students, teachers, parents, and the community to take proactive measures to create a safe learning environment.

Kentucky Center for School Safety encourages schools across Kentucky to participate.



fl 🛛 VISIT US ONLINE:



Introduction

Here are a few things to know about this year's KY Safe Schools Week



Kentucky
Safe Schools
Week is set for
October 20–26,
2024. This week
aims to "Level



Up" school safety. Schools can promote and enhance school safety through targeted activities and discussions. The goal is to raise awareness about various aspects of school safety and empower students, teachers, parents, and the community to take proactive measures to create a safe learning environment.

Join us and participate in this year's campaign "Level Up" in your school, home and community. Take the online "Level Up Pledge."

During Safe Schools Week the KCSS website supplies a variety of teaching aids along with the online pledge and Kentucky Safe Schools Week Tool Kit loaded with resources, lessons and ideas. Resources will also be available for school administrators and others at www.kysafeschools.org/safe-schools-week

I pledge to
"Level Up" by:

- ☑ Being a cyber guardian
- ☑ Being prepared

The Kentucky "Level Up" campaign is sponsored by the **Kentucky Center for** School Safety. This observance coincides with the national campaign. America's Safe Schools Week is sponsored by the National School Safety Center. "I encourage all Kentuckians to get involved and encourage one another when it comes to school safety. School Safety is our first priority and shining a light on all areas of need, compliance and initiative improves our culture and environment. "Level Up" entails great character and engaging in school safety practices with dedication. Join our Level Up Campaign and show Kentucky's brilliance across the commonwealth." said Jon Akers, Executive Director, KCSS.

Let's make the "Level Up" campaign the best ever!



🚹 🛛 VISIT US ONLINE:



KY Safe Schools Week Web Pages

On these web pages, you will find many resources and materials for your Ky Safe Schools Week campaign, including:



KY Safe Schools Week Pledge

 Take the "Level Up" pledge, check your district stats and print your very own certificate

Safe Schools Week Promotional Materials

Join the celebration in your school, town and county using these promotional materials:

- Community Promotion Materials
- KY Safe Schools Week Toolkit and Daily Announcements
- Classroom Lessons and Handouts
- Elementary School Lockdown Workbook
- Logos and Posters for Promoting KY Safe Schools Week

Safe Schools Week Highlights

 View photos and videos capturing KY Safe Schools Week participation

Safe Schools Week Classroom Resources

 Find a wealth of teacher and administrator resources — lessons, games, handouts, videos and more using the KY Safe Schools Week theme: "Start with Safety," "Emergency Boss Battles," "Team Up," "Cyber Guardians" and "Health Power-Ups"

Find this information on: kycss.org/safe-schools-week





■ VISIT US ONLINE:




"Level Up" Pledge



Quick Tip:

Share this link with your students, staff and community as you encourage participation in our "Level Up" Pledge.





Take the "Level Up" Pledge at: www.kycss.org/safe-schools-week/safety-week-pledge



■ VISIT US ONLINE:



"Level Up" Pledge Certificate



Completing the "Level Up" Pledge:

After you have completed the pledge, a link will allow you to print your personalized certificate. Display it proudly on your wall for others to see. You can print, save or screenshot the completed certificate online or in classrooms, to put on bulletin boards and in hallways. Share your certificate on social media: #LevelUp





This certifies that

Suzy Student

Has taken the
Kentucky Center for School Safety
"Level Up" Pledge

And hereby pledges to:

- 1) Start with safety
- 2) Be a cyber guardian
- 3) Be prepared
- 4) Team up with kindness



KESS

KENTUCKY CENTER



VISIT US ONLINE:




"Level Up" Pledge Results

Visualizations

Visualizations can be accessed on the "Level Up" Pledge Results page (updated every 15 minutes):

- Numerical Pledge Chart
- Alphabetical Pledge Chart
- Student, Educator, Parent Bar Chart
- Elementary/Intermediate, Community, High, Middle Bar Chart
- Elementary/Intermediate, Community, High, Middle Pie Chart
- Student, Educator, Parent Pie Chart





Pledge Map

Also check out your district's status with the pledge map (updated daily).



Did you know?

Wow! Last year, there were over 64,000 total pledges. Help us make the "Level Up" Pledge even more successful!

Check out the pledge stats

on www.kycss.org/safeschools-week/pledge-results to see how your district is doing





VISIT US ONLINE:



Ky Safe Schools Week Poster




Quick Tip:

Share these posters with fellow teachers, administrators and community members to increase awareness of KY Safe Schools Week. You can include these posters as email attachments, share in virtual meetings or hang them on the wall for others to see. A blackand-white version is also available.

To view this resource, visit "Safe Schools Week Promotional Materials"



kycss.org/safe-schoolsweek/safe-schools-weekpromotional-materials/ Level Up: This week aims to "Level Up" school safety. Schools can promote and enhance school safety through targeted activities and discussions. The goal is to raise awareness about various aspects of school safety and empower students, teachers, parents, and the community to take proactive measures to create a safe learning environment.





■ VISIT US ONLINE:



How to Take the Pledge Handout




Quick Tip:

Display this handout in the teachers' work room, in the hallway on bulletin boards and places where community members can feel empowered to take the online "Level Up" Pledge. A black-and-white version is also available.

> To view this resource, visit "Safe Schools Week Promotional Materials"



kycss.org/safe-schoolsweek/safe-schools-weekpromotional-materials/





■ VISIT US ONLINE:



Sample Press Release




Quick Tip:

Customize the verbiage on this press release template to reflect your school's name as you highlight KY Safe Schools Week, and send to local media outlets.

To view this resource, visit "Safe Schools Week Promotional Materials"



kycss.org/safe-schoolsweek/safe-schools-weekpromotional-materials/





■ VISIT US ONLINE:



Public Service Announcement (PSA)



Quick Tip:

This sample script is a great way to publicize KY Safe Schools Week through radio or in-house news programs. Simply change the wording in the script to reflect your campaign activities, and submit it to your local stations or news team.

> To view this resource, visit "Safe Schools **Week Promotional** Materials"

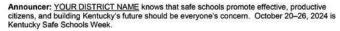


week/safe-schools-weekpromotional-materials/



Kentucky Safe Schools Week Campaign October 20–26, 2024

"Level Up"



The DISTRICT NAME schools have joined together with the entire community to pledge to work

Announcer: All Kentuckians play an important role in school safety efforts. Visit the Kentucky Center for School Safety website, www.kycss.org to take part in this year's "Level Up" Campaign. Level Up: This week aims to "Level Up" school safety. Schools can promote and enhance school safety through targeted activities and discussions. The goal is to raise awareness about various aspects of school safety and empower students, teachers, parents, and the community to take proactive measures to create a safe learning environment

Take the online pledge at www.kysafeschools.org/safe-schools-week/safety-week-pledge (or on a link from our school's homepage)









Daily **Announcements**



Quick Tip:

These daily announcements can be read to students and staff over the course of KY Safe Schools Week to increase awareness of the "Level Up" campaign.

> To view this resource. visit "Safe Schools **Week Promotional** Materials"



kycss.org/safe-schoolsweek/safe-schools-weekpromotional-materials/

Kentucky Safe Schools Week **Daily Announcements 2024**

(School announcements to encourage involvement in Kentucky Safe Schools Week)

This is day one of KY Safe Schools Week. The theme is "Level Up." The goal is to raise awareness about various aspects of school safety and empower students, teachers, parents, and the community to take proactive measures to create a safe learning environment.

I pledge to "Level Up" by:

Starting with safety Being a cyber guardiar

Teaming up with kindness

Please show your support and take the online pledge (insert information about where students are taking the pledge in your building).

Remember this is Kentucky Safe Schools Week

Remember this is Kentucky Safe Schools Week and we want you to join in and be part of the solution in our school to make it safe and enjoyable for everyone.

Please show your support and take the online pledge (insert information about where students are taking the pledge in your building).

Remember our actions affect others. Be intentional with your actions today. Level Up.

Day 3

Remember this is Kentucky Safe Schools Week.

Please show your support and take the online pledge (insert information about where students are taking the pledge in your building).

If you hear or see something, say something by using our school's tip line. To send a tip, visit the S.T.O.P.I Tipline on our school's website, or call or send a text to 866-393-6659.



■ VISIT US ONLINE:



Proclamation Sample



Quick Tip:

Personalize the wording to reflect your school and community during KY Safe Schools Week, and have local government leaders sign your proclamation.

> To view this resource, visit "Safe Schools Week Promotional Materials"



kycss.org/safe-schoolsweek/safe-schools-weekpromotional-materials/

Proclamation

To All Whom These Presents Shall Come:

WHEREAS, schools make substantial contributions to the future of America and to the development of our nation's young people as knowledgeable, responsible,

and productive citizens; and

WHEREAS, excellence in education is dependent on safe, secure, and peaceful school

settings; and

WHEREAS, the safety and well-being of many students, teachers, and school staff are

unnecessarily jeopardized by crime and violence, such as substance abuse, gangs, bullying, poor discipline, vandalism, and absenteeism in our

schools; and

WHEREAS, all leaders-especially those in education, law enforcement, government,

and business-should eagerly collaborate with each other to focus public attention on school safety and identify, develop, and promote answers to

these critical issues; and

WHEREAS, numerous schools and school districts throughout the country, along with

national programs, are among those innovative answers; and

WHEREAS, the observance of Kentucky Safe Schools Week will substantially promote

efforts to provide all our nation's schools with positive and safe learning

climates; now, therefore, be it

Now, therefore, we, do hereby proclaim October 20-26, 2024 as

"KENTUCKY SAFE SCHOOLS WEEK"

And encourage all fraternal, legal, government and professional associations, students and educators in Kentucky schools to formally adopt similar resolutions and proclamations so that we may enthusiastically work together to make our schools safe, secure, and peaceful places for learning, teaching, and working, free of drugs, alcohol, weapons, and fear.

Done this __ day of_____ in the year of Our Lord Two Thousand and Twenty-Four.

County Judge Executive

Mayor, City of _____, Kentucky



■ VISIT US ONLINE:



Bookmarks Promoting Ky Safe Schools Week





Quick Tip:

These bookmarks are great for spreading the word about your KY Safe Schools Week campaign. This bookmark includes text from the online "Level Up" Pledge. A black-and-white version is also available.

To view this resource, visit "Safe Schools Week Promotional Materials"



kycss.org/safe-schools-week/safe-schoolsweek-promotional-materials/



■ VISIT US ONLINE:

www.kycss.org/safe-schools-week Handouts, Videos, News, Resources and More... Covering a Wide Range of School Safety Topics



KENTUCKY CENTER FOR SCHOOL SAFETY

Ky Safe Schools Week Stickers



Quick Tip:

Print these on sticky paper and cut-out or laminate. Use them for your KY Safe Schools Week campaign participants to proudly wear during your events. A black-and-white version is also available.

To view this resource, visit "Safe Schools Week Promotional Materials"



kycss.org/safe-schoolsweek/safe-schools-weekpromotional-materials/





VISIT US ONLINE:



"Level Up" Gems



Quick Tip:


Customize and handout as "gems" highlighting good behavior during KY Safe Schools Week.

A black-and-white version is also available.

To view this resource, visit "Safe Schools Week Promotional Materials"



kycss.org/safe-schoolsweek/safe-schools-weekpromotional-materials/







"Level Up" Gem Certificate





Quick Tip:

Customize and hand out as awards at the end of KY Safe Schools Week. A black-and-white version is also available.

To view this resource, visit "Safe Schools Week Promotional Materials"



kycss.org/safe-schools-week/safe-schools-week-promotional-materials/



ID VISIT US ONLINE:



Elementary School Lockdown Workbook



Introduction:

Lockdowns and other safety drills are part of a comprehensive emergency preparedness plan. Each school engages in actions designed to mitigate loss in response to a safety threat.


Lockdowns are designed to protect and secure students and staff from a variety of dangers in and around school. Once the school is secure the purpose is to keep the threat out or contained.

Lockdowns can save lives and are considered best practice when responding to specific threats.

Lockdowns can be associated with the presence of law enforcement and create perceived danger even during drills. Being aware that lockdowns may produce anxiety, stress, or trauma for students or staff, careful planning is critical.

In an elementary school setting, lessening fears, stress or trauma associated with lockdowns/drills is the goal of planning lessons, discussions, parent communication and practice.

Each class is unique and the considerations that should be planned for are: age, disabilities, English language learners and those who have experienced trauma. The classroom teacher is best suited to develop specific lessons/instructions for his/her class. This workbook provides ideas and samples to assist in preparing that specific classroom plan.



To view this resource, visit "Safe Schools Week Promotional Materials"



kycss.org/safe-schools-week/safe-schools-week-promotional-materials/

To request a physical copy of this resource, fill out an online request form:



kycss.org/kcss-request-form



🚹 🗷 VISIT US ONLINE:



Elementary School Lockdown Communication with Parents/Guardians Sample letter



To view this resource, visit "Safe Schools

Week Promotional

Materials"

kycss.org/safe-schools-

week/safe-schools-week-

promotional-materials/

Quick Tip:

Partnering with Parents:

Communication is key to a great partnership when working with parents/guardians on practicing emergency response procedures.

Ideas for avenues of communication:

- Information can be printed in agenda books or planners to introduce parents and other partners to emergency drills and practice procedures.
- It is essential to inform parents before the first lockdown drill is conducted (with a letter or newsletter, etc.). Remember to alert parents on subsequent lockdowns.
- Your school website can include an explanation of the law.
 Mention the considerations made when preparing for lockdown practice such as age, disability, English language learners and those who have experienced trauma.
- Social media can also be used to make the community aware that your school practices safety. Don't post specific information about lockdowns or procedural information.

Letterhead

Date

Dear Parents/Guardians,

Our school's highest priority is the safety of our students and staff. In a it is necessary that we practice our emergency and crisis response plan are required by state statute to conduct a minimum of two lockdown d students know their role during a potential threat.

These lockdown drills are designed to protect students from danger in a intended to secure a school and to keep out a threat. They also require (away from windows and doors). The types of emergencies that could rossible presence of an intruder; a dangerous situation taking place in 1 spill or other type of accident that could pose a threat to the safety of s

We will be conducting this year's first lockdown drill on (enter either w the second half of the year.

A few notes about the drill:

Before the drill, teachers will use age-appropriate lessons with their classes and wark the students through the procedures. This review and practice will help to alleviate unnecessary stress or anxiety.

- On the day of the drill, we will announce reminders prior to the actual drill to ensure that all students/staff feel prepared.
- During the drill, no one will be permitted in or out of our school. This closure may last for 10-15 minutes.
- The lockdown drill is meant to be practice only, and not stressful or scary in nature.
- Teachers will reflect upon the drill with students after it has been completed.
- Members of the (Your School Safety Team) and (Sheriff's Office or Police) will be observing the drill
 and debriefing with staff.

When talking with your children at home about lockdown drills and safety procedures, you don't have to be specific about the types of emergencies that require a lockdown; you can just explain to your child that this is one of the safety drills all schools practice. When we partner with you to protect our children, these drills become a smooth, uneventful practice that develops into a habit, supporting fast, efficient procedures in case of a threat or emergency.

We hope that we will never have to utilize this procedure in a real situation, but it is important for us all to walk through the process of staying safe at school.

If you have any questions, please feel free to call (<u>Name</u>) at (<u>phone number</u>).

Sincerely

The (Name) Safety Committee (Principal)

This letter is only a guide and it is the responsibility of each school to revise/create a letter to meet the needs of your school and situation.







Safety Star Stickers

OCHORER SCHOOLS VON

Quick Tip:

Debrief and Encourage:

Say... "I feel good about practicing safety at school, do you?" Allow for questions... and discuss answers.

Next "Excellent you are all safety stars. Today, you get stickers to wear home that say you are a SAFETY STAR- "We practiced Safety at School".

To view this resource, visit "Safe Schools Week Promotional Materials"



kycss.org/safe-schools-week/ safe-schools-week-promotionalmaterials/

To request a physical copy of this resource, fill out an online request form:



kycss.org/kcss-request-form





🕧 🗷 VISIT US ONLINE:



Safety Star Large



Quick Tip:

Designated Spot:

The area in your classroom that is farthest from the windows and door will be your designated spot. You can use this star to mark where the students should assemble during a lockdown drill. It can be left up all the time or used only when a drill is scheduled. Students will remember the visual and this will help them find the spot quickly. This coordinates with the "Safety Star" lesson.

To view this resource, visit "Safe Schools Week Promotional Materials"



kycss.org/safe-schoolsweek/safe-schools-weekpromotional-materials/





■ VISIT US ONLINE:



Lockdown Poster

Quick Tip:

Be a Lockdown S.T.A.R.:

Use this poster as a visual reminder of the lockdown procedure. It can be a stand-alone lesson or it can follow the "Safety Star" lesson. Post it prominently in your classroom and review it frequently.

Visual reminders are a great teaching tool and can lessen stress because it shows the order and routine of a lockdown practice/drill.

To view this resource, visit "Safe Schools Week Promotional Materials"



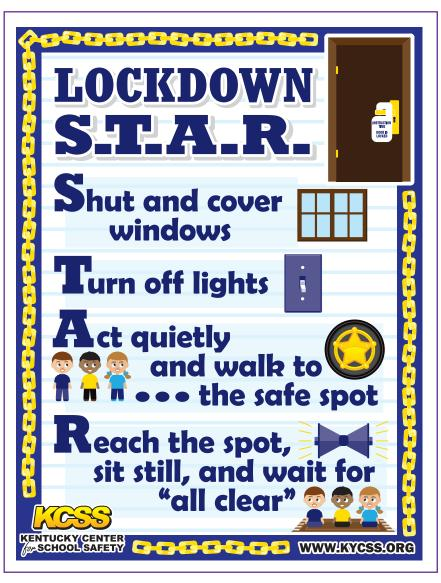
kycss.org/safe-schools-week/ safe-schools-week-promotionalmaterials/

To request a physical copy of this resource, fill out an online request form:



kycss.org/kcss-request-form







🕧 🗷 VISIT US ONLINE:



Lockdown Poster Coloring Page



Quick Tip:

Activity Sheet:

As you review the lockdown poster share this coloring page with your students.

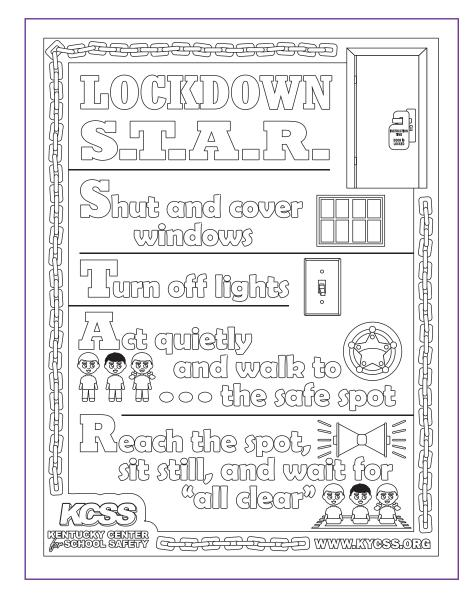
Have them color and then turn on the back and make their own poster to explain a lockdown drill.

This is a school-home connection piece. As it goes home with the students, parents can review the steps and discuss the procedure with their child.

To view this resource, visit "Safe Schools Week Promotional Materials"



kycss.org/safe-schoolsweek/safe-schools-weekpromotional-materials/





f 🛛 VISIT US ONLINE:



Magnifying Glass Activity



Quick Tip:

Teaching Tool:

To use this teaching tool with your students:

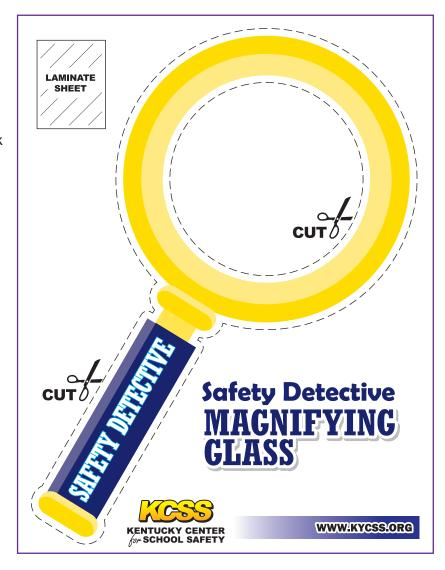
- Cut pattern out of paper (card stock is preferred). If card stock is available, that will make the magnifying glass stronger.
- Popsicle sticks or tongue depressors taped to the back of the handle will also give the magnifying glass structure.

Students enjoy hands-on teaching tools and this sparks their memory and imagination.

To view this resource, visit "Safe Schools Week Promotional Materials"



kycss.org/safe-schoolsweek/safe-schools-weekpromotional-materials/





🕧 🗷 VISIT US ONLINE:



Instruction Time Door Hanger

Quick Tip:

Safety Tool:

This door hanger print-out sheet is available to use on classroom doors during instruction. If schools/ teachers choose to use them, it reminds students/staff that the reason the door is locked is that classroom instruction is taking place.

The door hanger makes it less stressful for a student who tries to enter a room and a locked door hinders their entrance.

To view this resource, visit "Safe Schools Week Promotional Materials"



kycss.org/safe-schools-week/ safe-schools-week-promotionalmaterials/

To request a physical copy of this resource, fill out an online request form:



kycss.org/kcss-request-form











Calming Strategies Links



Quick Tip:

Calming Classroom Ideas:

This page offers various links and ideas to be used as calming strategies in your classrooms. Calming strategies for students should be used with lockdown drills/practices. It is recommended that they are taught in advance and practiced regularly during and outside of drills.

To view this resource, visit "Safe Schools Week Promotional Materials"



kycss.org/safe-schoolsweek/safe-schools-weekpromotional-materials/

Calming Strategy Links and Ideas for All Classes

- Yoga https://www.youtube.com/watch?v=vYQy8-7Ut1E&app=desktop
 More yoga https://www.youtube.com/watch?v=vYQy8-7Ut1E&app=desktop
 More yoga https://www.youtube.com/watch?v=rId6zFtZPkJ4&feature=youtu.be
- Yoga with Adrienne (and her dog Benji) www.youtube.com/user/yogawithadrien
- Cosmic Kids Yoga Adventures www.youtube.com/watch?v=pn65ltyntp4
- 5-minute cardio video https://m.youtube.com/watch?v=R0mMyV5OtcM
- Spend some time relaxing in Yellowstone National Park https://www.youtube.com/watch?v=1VyhG3ypG5s&feature=youtu.be
- Online jigsaw puzzle www.jigsawplanet.com
- Digital coloring www.coloring.com/pictures/geo-portra
- Preschool and Kindergarten:
 - Breathe, Think, Do with Sesame Street (This is a great app to help young kids with calming strategies.)
- Things to do without technology:
 - *Writing/drawing: Ask students to write or draw a picture showing how they felt during the drill. This can be done while listening to calming music.
 - *Play-doh
 - *For students who may need their own space, a calming corner is a great place for them to "get away" for a few minutes. See <u>Appendix I: Calm Down Strategies after</u> <u>Safety Practice</u> for print-outs to hang in your calming corner.
 - "*Write your own calming song as a class to the tune of a familiar song. This one is to the tune of Row, Row, Row Your Boat."
 - Let's sing our calming song and get back to our place.
 Practice, practice, practice. This helps keep us safe.



■ VISIT US ONLINE:



Calm Down Strategies After Safety Practice



Quick Tip:

Calm Down Handout:

After a safety practice or as a stand alone activity, a teacher can discuss calming activities and the fact that each student has a choice of which one works best for them. After the students use the calming strategy the handout can be turned over and the child can draw other ideas of how they calm down in other stressful situations. This gives students and parents (when it goes home) ideas for calming strategies during high anxiety. This handout can also be used as a poster.

> To view this resource, visit "Safe Schools Week Promotional Materials"



kycss.org/safe-schoolsweek/safe-schools-weekpromotional-materials/





VISIT US ONLINE:



Lockdown Sign for School Door



Quick Tip:

Lockdown Sign:

This sign can be used on access doors to the school during a lockdown practice or an actual lockdown. When this sign is used consistently, visitors are given a visual prompt about safety procedures.

To view this resource, visit "Safe Schools Week Promotional Materials"

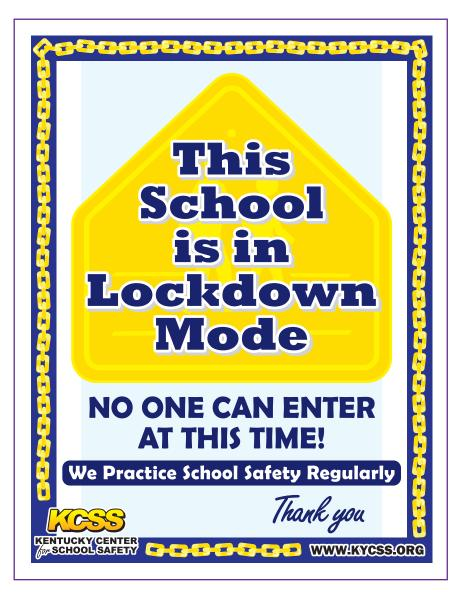


kycss.org/safe-schools-week/ safe-schools-week-promotionalmaterials/

To request a physical copy of this resource, fill out an online request form:



kycss.org/kcss-request-form





VISIT US ONLINE:

www.kycss.org/safe-schools-week Handouts, Videos, News, Resources and More... Covering a Wide Range of School Safety Topics



KENTUCKY CENTER for SCHOOL SAFETY

KY Safe Schools Week Logos and Posters





Large Level Up Pledge Poster

To request a physical copy of this

resource, fill out an online request form:



EMERGENCY

CHILD PROTECTION HOTLINE 1-877-KYSAFE1 1-877-597-2331

NATIONAL SUICIDE PREVENTION HOTLINE 988 1-800-273-8255

NATIONAL HUMAN TRAFFICKING HOTLINE 1-888-373-788

VIOLENCE NATIONAL HOTLINE -800-799-SAFE -877-799-7233



Emergency Contacts Poster



Level Up Pledge Large Logo



Level Up Photo Frame I plege to be sent and and the sent to be se

Large Level Up Poster



Large Level Up Pledge Poster

"Nothing can
dim the
light which
shines from
within."
-Maya Angelou

Level Up Quote Poster Kindness.

It costs
nothing but
means
everything.

Level Up Quote Poster



Homeland Security S.T.O.P.! Tipline Poster



Level Up Coloring Sheet

To view this resource, visit "Safe Schools Week Promotional Materials"



kycss.org/safe-schools-week/safe-schools-week-promotional-materials/

Quick Tip:

Post these around school to increase awareness of KY Safe Schools Week. Black-and-white versions are also available for many posters.



■ VISIT US ONLINE:

www.kycss.org/safe-schools-week Handouts, Videos, News, Resources and More... Covering a Wide Range of School Safety Topics



KENTUCKY CENTER FOR SCHOOL SAFETY

KY Safe Schools Week Coloring Sheet



Quick Tip:

Use these sheets to emphasize the "Level Up" campaign as you discuss KY Safe Schools Week. Another idea is to allow older elementary students to have a coloring contest.

> To view this resource, visit "Safe Schools Week Promotional Materials"



kycss.org/safe-schoolsweek/safe-schools-weekpromotional-materials/

2100022 27A2 72 22023 212177 7227402 24020102



pys aleasy aleas I blegge go Starting with safety
Scing a cyber guardian
Scing prepared
Teaming up with kindness



■ VISIT US ONLINE:

www.kycss.org/safe-schools-week Handouts, Videos, News, Resources and More... Covering a Wide Range of School Safety Topics



KENTUCKY CENTER for SCHOOL SAFETY

Website resources: "Start with Safety"


Resources... "Start with Safety" Include:

- Administrator Checklist
- S.T.O.P.! Tipline Safe School Reporting
 Tool Kentucky Office of Homeland Security
- Telling Vs. Tattling KCSS
- Stopbullying.gov Website Stopbullying.gov
- FBI Safe Online Surfing FBI
- Cyberbullying Fact Sheet Cyberbullying Research Center
- The Owning Up™ Lessons Owning Up
- YouTube Animated Story of Spookley (A Helpful Pumpkin) – YouTube
- Conflict Resolution: Helping Others and Ourselves – PBS Learning Media
- The Ned Program Website The Ned Program
- Terroristic Threatening Handout KCSS
- Threats at School Handout KCSS
- Calm, Cool, & Consistent: Keeping Civility in the Classroom – NEA
- Classroom Management Approaches to Support School Connectedness – CDC
- Green Dot Kentucky Association of Sexual Assault Programs, Inc. (KASAP)
- Bystanders to Bullying StopBullying.gov
- Becoming an Upstander to Bullying Just Got Easier! – StopBullying.gov
- Bystanders Are Essential to Bullying Prevention and Intervention – StopBullying.gov
- Bystander Video StopBullying.gov











Find this and more at: kycss.org/safe-schools-week/ safe-schools-week-resources-foreducators/



🛮 🛛 VISIT US ONLINE:



Website Resources: "Emergency Boss Battles"



Resources... "Emergency Boss Battles" Include:


- Administrator Checklist
- Elementary School Lockdown Workbook – KCSS
- Classroom Response Kit KCSS
- Meet the Helpers PBS Learning Media
- KCSS Flipchart App KCSS
- KCSS Lockdown Website Page KCSS
- KCSS Emergency Guide Website Page – KCSS
- KCSS Other Useful Materials and Links
 KCSS
- KCSS Reunification Resources KCSS
- Disaster Hero Activity Common Sense Media
- Ready Kids Curriculum Ready.gov/kids
- Ready Kids Disaster Dodgers Video Ready.gov/kids



Find this and more at: kycss.org/safe-schools-week/ safe-schools-week-resources-for-educators/









☑ VISIT US ONLINE:



Website Resources: "Team Up"

Resources... "Team Up" Include:

- Administrator Checklist
- KCSS Cyber Bullying Handouts KCSS
- KCSS Bullying Handouts KCSS
- Bullying Prevention Checklist KCSS
- Random Acts of Kindness Foundation
- Caring as Classroom Practice Social Studies and the Young Learner
- Compassion Activities-Common Sense
 Education Links Common Sense Media
- Games That Teach Sharing KET
- Books About Sharing Common Sense Media
- 9 Tips for Teaching Kindness in the Classroom – PBS Learning Media
- Prevent Bullying and Show Kindness-Kindness Catcher – National Bullying Prevention Center
- KCSS SEL Website Page KCSS
- "Kindness Counts" Bookmarks KCSS
- Show Kindness Videos The Foundation for a Better Life
- Cyber Bullying Kindness NetSmartz
- Internet Kindness Writing Prompts KCSS
- Learn R.E.S.P.E.C.T. with the WonderGrove Kids! – WonderGrove Kids
- A Bad Case of Bullying: Using Literature Response Groups – Read Write Think
- **Getting Along** KidsHealth in the Classroom
- Thinkfinity- High Interest Novels Teaching Respect – Read Write Think
- Culturally Responsive Teaching Edutopia











Find this and more at: kycss.org/safe-schools-week/ safe-schools-week-resources-foreducators/



🛮 🛛 VISIT US ONLINE:



Website Resources: "Cyber Guardians"

Resources... "Cyber Guardians" Include:

- Administrator Checklist
- Device Advice: Onboarding for School-Issued Devices – Common Sense Media
- Digital Well-Being: Middle School Lessons – Common Sense Media
- Digital Well-Being: High School Lessons
 Common Sense Media
- Lesson Plans NetSmartz
- Cyberbullying Research Center Information
 Cyberbullying Research Center
- Internet Kindness Writing Prompts KCSS
- TikTok Handout KCSS
- Selfies and Self Esteem Handout KCSS
- Sexting Handout KCSS
- KCSS Cyber Bullying Handouts KCSS
- Cyber Bullying Kindness NetSmartz
- FBI Safe Online Surfing FBI
- StopBullying.gov Website StopBullying.gov
- Cyberbullying Fact Sheet Cyberbullying Research Center
- Lesson Plan for Elementary School
 Children Pacer
- Olweus Bullying Prevention Program Olweus
- Pacer Middle/High Videos Pacer
- KCSS Cyber Bullying Website Page KCSS
- KCSS Internet Safety Website Page KCSS
- KCSS Social Networking Website Page KCSS
- Thinkfinity- High Interest Novels Teaching Respect – Read Write Think
- Counselors & Media Specialists Bullying Book Discussion Guide – Random House Inc.
- A Frill A Minute Video PBS Learning Media



















Find this and more at: kycss.org/safe-schools-week/ safe-schools-week-resources-foreducators/



🛮 🛛 VISIT US ONLINE:

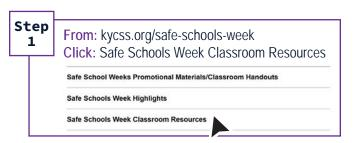


Website Resources: "Health Power-Ups"




Resources... "Health Power-Ups" Include:

- Administrator Checklist
- The CASEL Guide to Schoolwide Social and Emotional Learning CASEL
- Collaborative for Academic, Social, and Emotional Learning (CASEL)
- Program Guide from CASEL for SEL Programs – CASEL
- Trauma-Informed Toolkit KDE
- Teacher's Guide: Empathy (Grades 3 To 5) KidsHealth in the Classroom
- Sources of Strength Program Sources of Strength
- S.T.O.P.! Tipline Safe School Reporting
 Tool Kentucky Office of Homeland Security
- Trauma-Informed, Resilience-Oriented Schools Toolkit – National Center for School Safety
- Handle with Care Notification System –
 The Kentucky State Police
- Bark Monitoring Tool for Schools Bark
- Telling Vs. Tattling Handout KCSS
- Free Hotline: What You Can Do to Help End Bullying – National Suicide Prevention Lifeline
- KCSS SEL Website Page KCSS
- Global Game Changers Student Empowerment Program – Global Game Changers
- Green Dot Kentucky Association of Sexual Assault Programs, Inc. (KASAP)
- Bystanders to Bullying StopBullying.gov
- Becoming an Upstander to Bullying Just Got Easier! – StopBullying.gov
- Bystanders Are Essential to Bullying
 Prevention and Intervention StopBullying.gov
- Bystander Video StopBullying.gov









Find this and more at: kycss.org/safe-schools-week/ safe-schools-week-resources-foreducators/



🚹 🗷 VISIT US ONLINE:



Website Resources: KCSS Website



From: kycss.org/safe-schools-week
Click: Safe Schools Week
Classroom Resources
Scroll to the bottom of the page

Safe School Weeks Promotional Materials/Classroom Handouts
Safe Schools Week Highlights
Safe Schools Week Classroom Resources

KCSS Website Resources Include Pages On:

- Bullying and Harassment
- Cyber Bullying
- Social Emotional Learning (SEL)
- School Violence
- Internet Safety
- Social Networking
- Resources
- Lockdown
- Emergency Guide





Find this and more at:

kycss.org/safe-schools-week/safe-schools-week-resources-for-educators/



VISIT US ONLINE:



Promoting Ky Safe Schools Week in Your School



When promoting Kentucky Safe Schools Week in your school, here are a few things to consider:

- Every school is unique, and therefore the campaign should be adjusted to fit individual needs.
- Using the theme "Level Up" incorporates the needed safety precautions for our students.
- Try to involve all students in the campaign.
 Everyone is needed to help make the school a safe place.

Various school districts across Kentucky have great ideas about how they plan on promoting KY Safe Schools Week this year. Here are just a few of the many ideas:

- Some schools use the Daily School Announcements on the PA system or Closed Circuit TV.
- Some have a spirit day where everybody can participate and "Level Up" and they wear the school's logo or ball team shirts. Schools also print stickers for students to wear or attach to their notebooks. Have students take the pledge before school or at lunch. Also, students could wear a theme color to emphasize school safety. Don't forget to send us a picture and we will put it on the website.
- A school could focus on a different part of the "Level Up" Pledge... "Starting with safety," "Being a cyber guardian," "Being prepared" and "Teaming up with kindness"

each day during SSW lunch and have handouts and resources with posters and bookmarks available for the students. A club or the SRO could man the display table, just an idea...also a computer for the students to take the pledge could be available at this time.

- Some schools have a service club that paints a large banner to go up in the lobby of the school along with other activities throughout the week.
- Some of the media specialists have the bookmarks available for students in the library during SSW week and devote the computers before and after school for students to take the online pledge.
- Others post the pledges in the halls and on the walls along with some of the handouts about bully prevention, cyber bullying, sexting, conflict/bullying, telling/tattling as reminders to the students during this week.
- TRTs and computer teachers use the cyber bullying and digital citizenship resources during SSW and talk about self-control and self-esteem online. They use STLP students to teach some of the younger students about acceptable use of technology and helping them take the pledge.

Visit:

kycss.org/safe-schools-week



f 🛛 VISIT US ONLINE:



Tips on Using Ky Safe Schools Week Handouts



Here are some tips on using any of the KY Safe Schools Week Handouts to help you get the word out about your campaign:

- Have the handouts displayed in your offices for parents and others to see and pick up or read online
- Post handouts on school websites, social media feeds or in virtual classrooms sharing with parents, teachers and community
- Parents can share handouts with their children in a one-on-one talk about school safety, and discuss how they can be part of this year's theme "Level Up"
- Put information from the handouts into your school newsletter, classroom packets or website (you can break up the information over the course of several editions)
- Students can use the information from handouts to write an article about keeping schools safe in their school newspaper
- Use elements from the handouts for planning lessons (this information can be adapted for different age groups)
- Counselors: Use the handouts in one-onone talks with parents and students about safety issues either in-person or virtual visit

- Remember to share photos that align with "Level Up" of students and staff holding coloring sheets or standing in front of a bulletin board. Don't forget to send us any respect or kindness pictures you may have. #LevelUp
- Check out our social media pages: facebook.com/KYSCHOOLSAFETY twitter.com/KCSSnews





■ VISIT US ONLINE:



KCSS Flipchart App



Available on the App Store and Google Play!

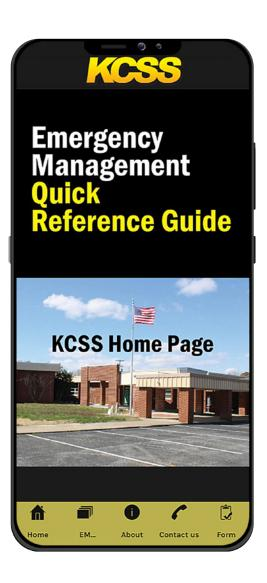




Kentucky Center for School Safety provides this KCSS Flipchart, which includes emergency response procedures for K-12 schools.

School emergencies are unexpected, unpredictable and can take many forms. The Kentucky Center for School Safety offers this quick and easy reference guide (KCSS Flipchart) for immediate response and is not a complete school safety plan. This quick reference guide uses FEMA's four categories of school related emergencies.

This resource includes an alphabetical list of emergency response protocols and subsections for easy access to information when needed.





■ VISIT US ONLINE:



More KCSS Web Pages



Below are some of the many pages with resources located at www.kycss.org:

Bullying and Harassment	www.kycss.org/school-safety-issues/bullying
Bus Safety	www.kycss.org/resources-and-responders/bus-safety
Cyber Bullying	www.kycss.org/school-safety-issues/cyber-bullying
Drug Abuse	www.kycss.org/school-safety-issues/drug-abuse
Emergency Procedures	www.kycss.org/emergency-procedures
Gangs	www.kycss.org/school-safety-issues/gangs
Handouts	www.kycss.org/handouts
Health	www.kycss.org/resources-and-responders/health
Hotlines	www.kycss.org/hotlines
Internet Safety	www.kycss.org/school-safety-issues/internet-safety
Resources by Role	www.kycss.org/resources-by-role
School Resource Officers	www.kycss.org/resources-and-responders/school-resource-officers
School Violence	www.kycss.org/school-safety-issues/school-violence
SEL	www.kycss.org/school-safety-issues/sel
Sexting	www.kycss.org/school-safety-issues/sexting
Social Networking	www.kycss.org/school-safety-issues/social-networking
Suicide Prevention	www.kycss.org/school-safety-issues/suicide




■ VISIT US ONLINE:




Look Inside

Inside this Toolkit, you will find:

- Posters
- Media Releases
- Bookmarks
- Proclamation
- Online Resources
- And more







Follow KCSS on Social Media:

twitter.com/KCSSnews

Like KCSS on Social Media:

facebook.com/KYSCHOOLSAFETY

Find KY Safe Schools Week Photos on:

kycss.org/safe-schools-week



■ VISIT US ONLINE:

